## Corporate Briefing

#### **ZIL Limited**

For nine months period ended September 30, 2024

Pakistan Society For Training and Development, Karachi, Nov 18<sup>th</sup>, 2024











Ground Floor, Bahria Complex III, M.T. Khan Road, Karachi-Pakistan. Tel: +9221 -35630251-60 Fax: +9221 -35630266







## Mission

"Enrich everyday lives of individuals, families and communities by providing products which offer quality, convenience and affordability"





## Vision

"To be admired as a leading and innovative consumer goods company offering delightful propositions that rivals any other major company"







- ZIL Limited was incorporated as a private limited company in February 1960 under the Companies Act, 1913 (now the Companies Act, 2017)
- It was subsequently converted into a public limited company in November 1986.
- Its shares are listed on the Pakistan Stock Exchange Limited.
- The principal activity of the Company is to manufacture and sell home and personal care products.
- From June 2023 the holding company of ZIL is New Future Consumers International general trading (NFCI) LLC Dubai.
- The registered office of the Company is situated at Ground Floor, Bahria Complex III, M.T. Khan Road, Karachi.







#### **Board of Directors**

Dr. Salomon Jacobus Van Rooijen (Chairman-Non-Executive Director)

Mr. Mubashir Hasan Ansari (Executive Director & CEO)

Mrs. Feriel Ali Mehdi (Non-Executive Director)

Mr. Saad Amanullah Khan (Non-Executive Director)

Mr. Muhammad Irfan-ul-Haq (Non-Executive Director)

Mr. Muhammad Salman Chawalla (Independent Non-Executive Director)

Mr. Ahsan Rashid (Independent-Non-Executive Director)





#### **Board Audit Committee**

 Mr. Muhammad Salman Chawalla Director ) (Chairman-Independent-Non-Executive

Mrs. Feriel Ali-Mehdi

(Member)

Mr. Ahsan Rashid

(Member)







#### **Human Resource and Remuneration Committee**

Mr. Ahsan Rashid (Chairman)

Mrs. Feriel Ali- Mehdi (Member)

Mr. Saad Amanullah Khan (Member)

Mr. Mubashir Hasan Ansari (Member & CEO)







#### **Internal Auditors:**

Yousuf Adil & Co, Chartered Accountants (Satisfactory QCR rating by ICAP)

#### **External Auditors:**

BDO Ebrahim & Co, Chartered Accountants (Satisfactory QCR rating by ICAP)







#### **Company Foot Steps**

- **1954** Soap Operations start in Hyderabad
- 1969 Capri Launched
- 1986 Public Listing on Stock Exchange
- **2000** ISO Certification
- 2001 Investment of Over PKR.100mn to upgrade technology and enhance capacity
- 2005 Revenue of PKR 1 billion

- **2011** Capri re-launch
- 2011 Capri Hand Wash Launched
- 2012 Launch of variants and sanitizers
- **2014** Capri Face wash is launched
- 2017 Capri re-launch
  - Revenue of PKR 2 billion
- 2019 Celebrated 50 Years of Capri
  - Re-launched Capri Hand wash
  - Revenue of PKR 3.2billion





#### **Company Foot Steps**

- 2021 Launch of Anti BAC soap HYpro
- **2022** Consistent Volumatic sales growth
  - Annual sales above Rs. 4.1Bn
  - Factory closure based on new manufacturing strategy
- 2023 Annual sales of Rs 5.6 Bn
  - Acquisition by NCFI LLC Dubai
  - Ever highest profit
- **2024** Achieved sales of Rs 4.7Bn (9 Months 2024)







## **Core Values**



#### Sustainability

We consider balancing long-term goals with short-term needs





#### **Customer Centric**

Understanding & satisfying customer needs, wants & expectations

#### Empowerment

Grow our people to be autonomous, responsible and engaged



#### Innovation

We add value to delight our customers



#### Learning

Outstanding quality through continuous improvement









#### **COMPANY PRODUCTS PROFOLIO**


Beauty	Health		
Capri			
Opal	HYpro		
Lily			





## CAPRI BRAND/REFRESHING





- Flag Ship brand
- Launched in 1969. Celebrated 50 Years in 2019
- No 3 brand in beauty soap segment







## CAPRI BRAND/REFRESHING





- Flag Ship brand
- Launched in 1969. Celebrated 50 Years in 2019
- No 3 brand in beauty soap segment







## CAPRI BRAND/REFRESHING





- Flag Ship brand
- Launched in 1969. Celebrated 50 Years in 2019
- No 3 brand in beauty soap segment









#### **FLORAL**

#### **SILKY**











#### **HEALTH**













## "For Clean, Soft & Beautiful Hands"













# "Naturally Refreshing Glow Everyday"



#### A HERITAGE **OF QUALITY**









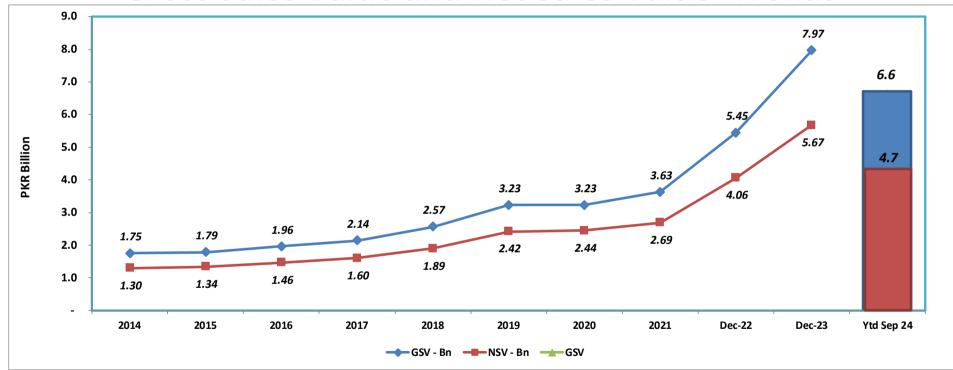
## SALES, RAW MATERIAL, US\$ & GROSS PROFIT TRENDS







#### **Gross Sales Value and Net Sales Value - Trends**

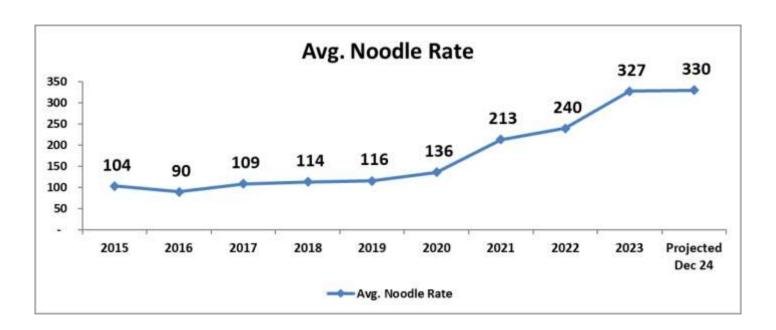








#### Fatty Raw Material Price Trend (Rs)

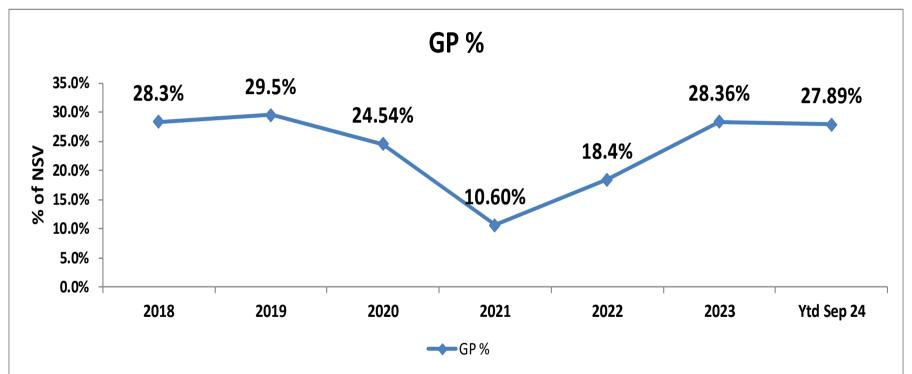








#### **Gross Profit Trend**

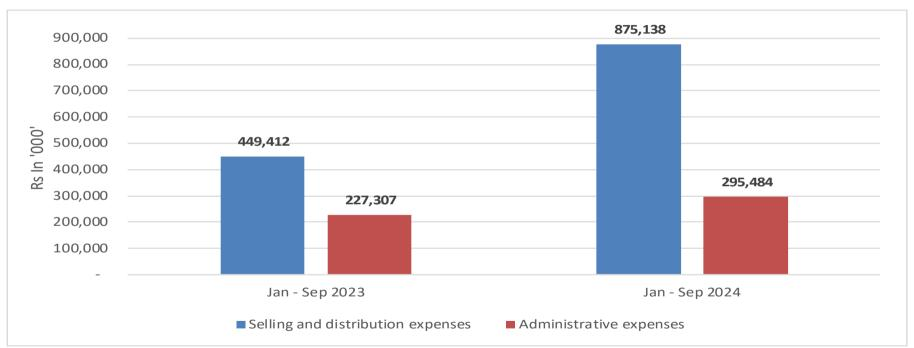








### **Selling & Admin Expenses**

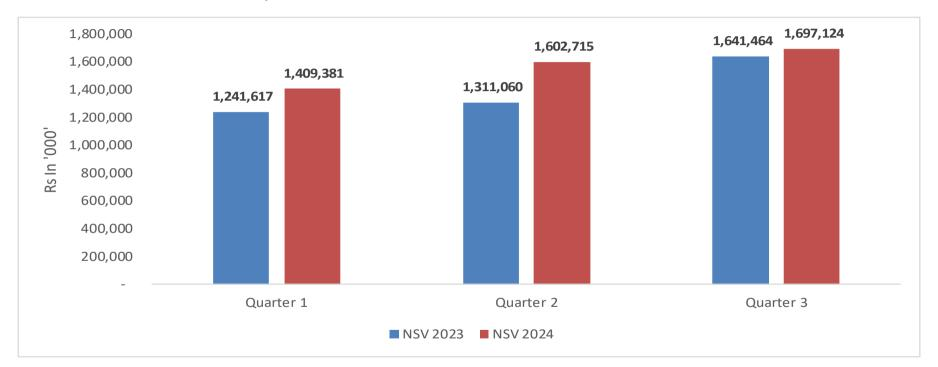








#### **Quarter Wise Net Sales Value**

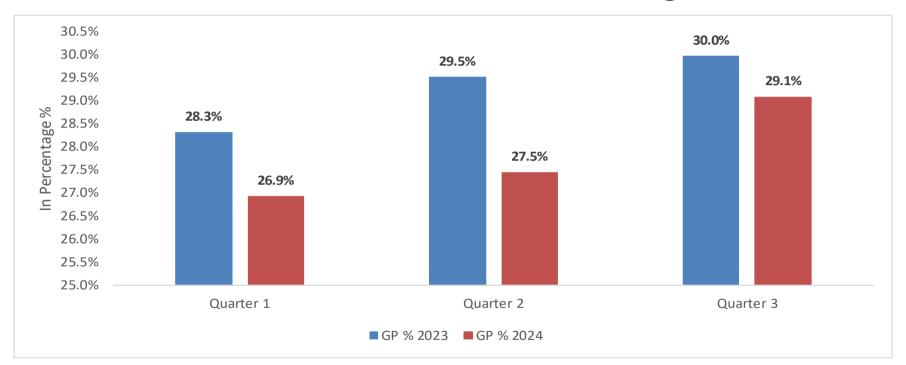








#### **Quarter Wise Gross Profit Margins**









#### **PROFIT OR LOSS STATEMENT JAN-SEPT 2024**







#### **ZIL LIMITED CONDENSED INTERIM STATEMENT OF PROFIT OR LOSS (UN-AUDITED)** FOR THE NINE MONTH ENDED SEPTEMBER 30, 2024

101 111 1111 1110 1111 ENDED 3E 1EMBER 30, 2024	Nine mont	th ended	Quarter ended	
	September 30,	September 30,	September 30,	September 30,
	2024	2023	2024	2023
	(Rupees	in '000)	(Rupees in '000)	
Sales - net	4,709,221	4,194,141	1,697,124	1,641,464
Cost of sales	(3,395,619)	(2,963,280)	(1,203,334)	(1,149,389)
Gross profit	1,313,602	1,230,861	493,790	492,075
Selling and distribution expenses	(875,138)	(449,412)	(331,256)	(175,605)
Administrative expenses	(295,484)	(227,307)	(98,671)	(91,274)
	(1,170,622)	(676,719)	(429,928)	(266,879)
Other income	14,683	12,370	4,957	5,392
	157,662	566,512	68,819	230,587
Other charges	(5,499)	(75,730)	(3,504)	(26,292)
Financial charges	(88,994)	(92,449)	(29,078)	(32,163)
	(94,493)	(168,179)	(32,581)	(58,454)
Profit/(loss) before tax and minimum tax differential	63,169	398,333	36,238	172,133
Minimum tax differential	(29,525)		(7,582)	
Profit/(loss) before tax	33,644	398,333	28,656	172,133
Taxation				
Current - For the year	(30,853)	(170,567)	(15,143)	(89,141)
- Prior year	(463)	(402)	-	-
Deferred	7,942	(566)	241	(1,632)
	(23,375)	(171,535)	(14,902)	(90,773)
Profit after tax for the period	10,269	226,798	13,754	81,360
Earnings per share - basic and diluted (Rupees)	1.68	37.04	2.25	13.29







## Q & A







# Hank You





